

ECO Plus - Warranty documents

Axle systems with air suspension

Valid for all complete ECO Plus air-suspended axle systems from production date 06.05.2019





Contents

0	1.	Warranty	Page 3
	1.1	Warranty statement	Page 3
	1.2	Extent of warranty	Page 3
	1.3	Conditions for obtaining and maintaining the warranty	Page 4
		1.3.1 General Information	Page 4
		1.3.2 Definition On-Road use / Off-Road use	Page 4
		1.3.3 Maintenance work, repairs, spare parts	Page 5
		1.3.4 Current state of service and maintenance work	Page 5
	1.4	Warranty exclusion	Page 5
	1.5	Applicable law, place of jurisdiction	Page 5
0	2	Operational and road safety	Page 6
0	3.	ECO Plus Service Instructions	Page 7
	3.1	Retention of value through preventative service	Page 7
	3.2	Checks after vehicle enters service	Page 8
	3.3	Visual inspection	Page 10
	3.4	Full service	Page 14
0	4	Required equipment features	Page 16

Valid: 01.09.2019

Edition 12

Subject to change without notice.

Current versions and additional information can be found online at www.bpw.de

Warranty

1.1 Warranty statement

BPW Bergische Achsen Kommanditgesellschaft, D-51674 - Wiehl, hereinafter referred to as "BPW", warrants by an independent guarantee the manufacturing quality the entire ECO Plus air suspended axle system according to the conditions described below for the duration of the warranty (hereinafter referred to as the "ECO Plus Warranty").

The ECO Plus Warranty shall be valid

- from the day of vehicle registration or entry into service, at the latest by 6 months after production date of the BPW running gear system,
 - within Europe for the period of
 - 5 years in On-Road use (see para. 1.3.2.) or
 - 5 or 3 years in Off-Road use (see para. 1.3.2.)
 - outside Europe for the period of
 - 2 years in On-Road use (see para. 1.3.2.) or
 - 1 year in Off-Road use (see para. 1.3.2.)
- with unlimited mileage,
- for BPW running gear systems on drawbar and semi-trailers,
- only for complete ECO Plus air-suspended axle systems (ECO Air, AIRLIGHT II or other BPW air-suspended versions), selected according to the appropriate use (see required equipment features under Point 4),
- only when pressure ranges are maintained in the supply line between 6.5 8.5 bar (according to ECE-R13 Annex 10 and 98/12/EG Annex II; both are made available free of charge on request).

Extended Warranty: The ECO Plus Warranty of **5 years** is extended, subject to documented proof of all specified inspections regarding the hub, hub bearings, axle beam, air spring connection and hanger brackets, by a further **3 years** (hereinafter referred to as "Extended Warranty"), if 60 months after the day of the first registration or entry into service of the vehicle, a full service is carried out by a BPW direct service partner or BPW service partner (hereinafter referred to as BPW service centre) (workshop invoice with detailed proof of work required.)

Additional warranty: In addition to the above named ECO Plus Warranty BPW offers within Europe in On-Road use and Off-Road use (only in accordance with lines 7 and 8 in the "Required Features" table) a warranty of 3 years for the parts brake cylinder, shock absorber and air bag (hereinafter referred to as "additional warranty").

ECO Plus warranty, extended warranty and additional warranty hereinafter referred to as "warranties" or "warranty".

1.2 Extent of warranty

During the appropriate warranty period, BPW will, in the case of a claim, accept the direct costs for the material to be replaced as well as for the actual removal and installation according to BPW reference times, **if agreed in advance with BPW or one of its representatives, and the work is carried out by an authorised workshop** (hereinafter referred to as "Warranty Service"). For this purpose, a copy of the completed "Retention of value through preventative service" sheet (see para. 3.1) has to be attached while filing the warranty claim. If the above requirements are not fulfilled, BPW will not accept any costs.

The removed damaged parts should be retained and, if previously agreed, returned to BPW at warranty holder's expense. Additional claims by the warranty holder, of whatever nature, in particular expenses in connection with the warranty service received, are excluded. All warranty claims arising during the warranty period will be considered if they have been immediately reported to the vehicle manufacturer, BPW, one of its representatives or a service workshop.

Page 4 BPW-GD-ECO Plus 39091903e

1 Warranty

1.3. Conditions for obtaining and maintaining the warranty

1.3.1 General Information

The prerequisite for obtaining and maintaining the warranty and, if appropriate, the Extended Warranty, is that all measures must be carried out or arranged to be carried out in accordance with the current BPW service and BPW maintenance instructions (see para. 1.3.4.). The service and maintenance instructions are up to date at the time of going to press. However, they are subject to modifications in response to ongoing developments (see para. 1.3.4.).

			Retightening of all bolted connections by BPW Service Centre or vehicle owner		bolted connections by BPW Service Centre or	Check or visual inspection by BPW Service Centre	
		Period of warranty	Within 2 weeks of the first journey under load; at the latest after 2000 km	12 months	36 months		
Inside Europe	On-Road conditions and Off-Road conditions (lines 7 and 8 in the "Required Features" table)	5 years	X ¹⁾	x	x		
Ins	Off-Road conditions (lines 9, 10 and 11 in the "Required Features" table)	3 years	х	x			
Outside Europe	On-Road conditions	2 years	X ¹⁾	x			
Out	Off-Road conditions	1 year	X				

¹⁾ not applicable for ECO Air and AIRLIGHT II in On-Road and Off-Road use.

The warranty covering On-Road use and Off-Road use (only in accordance with lines 7 and 8 in the "Required Features" table) in Europe can be extended by a further 3 years. As far as the recommendations 7 or 8 of the "Required Features" table are fulfilled, the ECO Plus warranty for the period of 5 + 3 years also applies to this use.

The extended warranty is applicable on condition of the documented completion (workshop invoice with detailed proof of work required) of the specified examinations and on submission in the event of damage.

Period of warranty	Work to be	performed	
5+3 years On-Road conditions and	Time	Measures	Service provider
Off-Road conditions (only in	60 months	Full service	BPW Service Centre
accordance with lines 7 and 8 in the "Required Features" table)	72 months	Check/visual check	BPW Service Centre

1.3.2 Definition On-Road use / Off-Road use

On-Road use

On-Road is a road that has a sealed and fixed surface, eg with asphalt or concrete surface. As far as the recommendations 7 or 8 of the "Required Features" are complied with, this is considered on road use. For this use, the ECO Plus warranty is valid for 5+3 years.

Off-Road use

Hard surface gravel roads can be called Off-Road. Off-Road use also exists when a sealed and fixed hard surface is left only for a short period of time. Off-Road use is normally undertaken by tippers and vehicles with comparable use (eg feed and milk transporters and floor trailers).

Hard off-road use (according to lines 9, 10 and 11 of the Required Features table) for example mine use or use on unsurfaced, heavy ground, which can only be used with all wheel drive machines.

1.3.3 Maintenance work, repairs, spare parts

Rectification of any discovered defects or replacement of worn parts should be carried out by a BPW Service Centre or BPW Direct Service Partner unless the vehicle owner has the appropriate specialists and the required facilities, equipment and workshop manuals available and possesses an official certificate to perform interim inspections or special brake inspections.

We strongly recommend that only genuine BPW parts, in particular brake linings, be used when fitting spare parts. Parts authorised by BPW for trailer axles and axle units are regularly subjected to special inspections. BPW accepts product responsibility for them.

BPW is unable to determine whether all third party products can be used with BPW trailer axles and axle units without any safety risk; this also applies even if an authorised testing organisation has accepted the product.

Use of spare parts other than original BPW Spare Parts renders the warranties null and void (see para. 1.4).

If, during the appropriate warranty period, Warranty Services or repair work are carried out, the warranty period will then not begin again for the affected component.

1.3.4 Current state of service and maintenance work

BPW is continually developing its products. Technical changes and/or new knowledge may cause the instructions and specifications published by BPW to change (in particular with regard to scopes of service and maintenance). The current state can be viewed at any time at www.bpw.de. On request, the latest printed edition of the required document can be made available by post free of charge.

1.4 Warranty exclusion

The ECO Plus Warranty does not cover normal wear and tear, the relevant wearing parts (in particular brake linings, brake drums, brake camshaft bearings, brake discs, brake pads, brake cylinders, shock absorbers and air bags), maintenance-dependent parts within disc brake calipers, or environmental impairments resulting from noise and odour emission, insofar as the additional warranty does not apply.

In addition, the warranty shall not apply in the case of

- damage caused by external violence,
- operational errors,
- non-observance of the current BPW
 - installation instructions,
 - · operating and assembly instructions,
 - equipment features / recommended uses (see para. 4),
 - maintenance instructions (incl. safety instructions), (see para. 1.3.4),
- use of spare parts other than BPW Original Parts during the warranty period.

1.5 Applicable law, place of jurisdiction

The basis for the warranties as well as for the service and maintenance instructions will be the German-language version of documents where the purchase agreement is completed in Germany, Austria and Switzerland, and for all other countries the English-language version of documents. Translations into other languages are used solely for better comprehension of the original German or English-language version, for orientation and information. Should the original German or English-language version not be available, this can be made available free of charge using the address given on the back page of this warranty document or, on request, at info@bpw.de or www.bpw.de.

The laws of the Federal Republic of Germany shall apply, irrespective of where the purchase agreement was completed. The place of jurisdiction is Cologne. The United Nations Convention on Contracts for the International Sale of Goods shall not apply.

Page 6 BPW-GD-ECO Plus 39091903e

2 Operational and road safety

To maintain operational and road safety, maintenance work must be carried out at the prespecified intervals (see BPW Maintenance Instructions at www.bpw.de or, on request, from info@bpw.de).

The relevant operational and service instructions of the vehicle manufacturer, as well as the other vehicle parts manufacturers, shall also be complied with.

ECO Plus Service instructions

3

3.1 Retention of value through preventative service

The visual checks after 12, 36 and 72 months are to be performed within the framework of any statutory inspections that might be prescribed in respect of these intervals. Visual checks are to be performed annually on vehicles in use outside Europe.

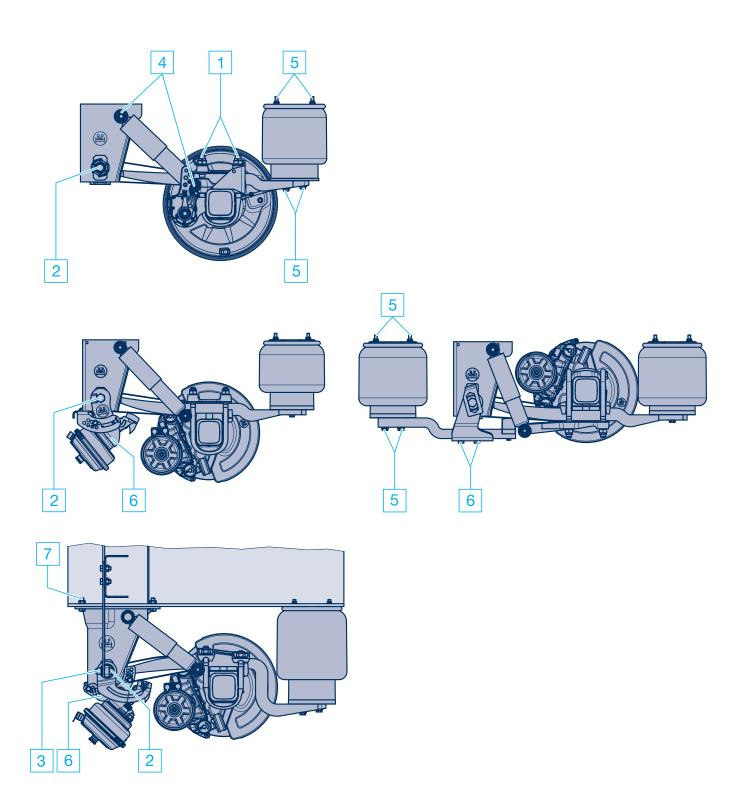
2 Visual check after 12 months	
(As described on pages 10 and 11)	
Date:	
	Stamp and signature of the BPW Service Centre carrying out the work
Visual check after 36 months	
(As described on pages 10 and 11)	
D. I.	
Date:	Stamp and signature of the BPW Service Centre carrying out the work
3 Full service after 60 months (As described on pages 10 to 13) Please keep the invoice for full service for possible warranties.	
possible warranties.	
Date:	Stamp and signature of the BPW Service Centre carrying out the work
4 Check after 72 months	
(As described on pages 10 and 11)	
Date:	
	Stamp and signature of the BPW Service Centre carrying out the work

Page 8 BPW-GD-ECO Plus 39091903e

3 ECO Plus Service Instructions

3.2 Checks to be performed after entering into service

- (within 2 weeks of the first journey under load, latest after 2000 km) -



For BPW ECO Plus Aggregate in On-Road use and Off-Road use (only in accordance with lines 7 and 8 in the "Required Features" table), the screw connection, specified in the table on pages 16 - 17, must <u>not</u> be re-tightened for the required air suspension.

For BPW ECO Plus Aggregate in Off-Road use (in accordance with lines 9, 10 and 11 in the "Required Features" table), the screw connection specified in the table on pages 16 - 17, must be re-tightened for the required air suspension.

1 Tighten the spring mounting kit (U-bolts) with a torque wrench.

Tightening torques: M 22 (SW 32) $M = 550 Nm (510 - 605 Nm)^{1)}$ M 24 (SW 36) M = 650 Nm (605 - 715 Nm)

2 Tighten the spring pivot bolt with a torque wrench.

Tightening torques:

Hanger brackets and channel crossmember AIRLIGHT II

3 Tighten the spring bolt to gusset plate connecting bolt with a torque wrench.

Tightening torques:: $M 18 \times 1.5 \text{ (SW 27)} \quad M = 420 \text{ Nm} \text{ (390 - 460 Nm)}$

4 Tighten the shock absorber fastening with a torque wrench.

Tightening torques: M 24 (SW 24) M = 420 Nm (390 - 460 Nm)For aluminium hanger brackets M = 320 Nm (300 - 350 Nm)For stainless steel hanger brackets M = 320 Nm (300 - 350 Nm)

5 Tighten the air bag fastenings with a torque wrench.

Tightening torques: M 12 (SW 17) M = 66 Nm M 16 (SW 22) M = 230 - 300 Nm Central bolt M 16 (SW 22) M = 300 Nm

6 Tighten the axle lift device with a torque wrench.

Tightening torques:

Diaphragm cylinder M 20 (SW 30) M = 350 - 380 Nm Diaphragm cylinder M 16 (SW 24) M = 180 - 210 Nm Supporting arm M 16 (SW 22) M = 230 Nm Hexagon screw M 12 (SW 17) M = 75 Nm

7 Tighten the bolt connection between the air suspension hanger bracket and the longitudinal member.

Tightening torques: M 16 M = 260 Nm (240 - 285 Nm)

1) When mounting new spring mounting kit components for AIRLIGHT II:

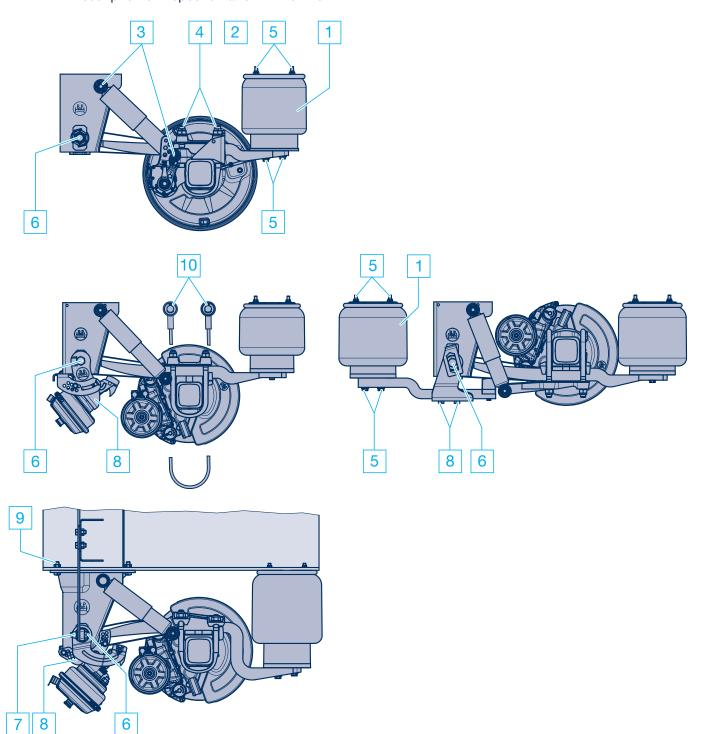
Tightening torque: $M = 550 \text{ Nm} + 90^{\circ}$ angle tightening

Page 10 BPW-GD-ECO Plus 39091903e

3 ECO Plus Service Instructions

3.3 Visual inspection to be carried out within the framework of the statutory annual inspection (series Airlight II / SL)

- Description of inspection after 12, 36 and, if appropriate, 60 months -
- Description of inspection after 72 months -



Visual	inspections to be performed			after 12 months, 36 months, 60 months, 72 months
° Vis	sual inspection - Check all componer	nt parts for damage a	and wear.	
1 Ch	eck condition of air bags.			
2 Ch	eck air suspension levelling valve for	r condition, seal integ	grity and tightness.	
3 Vis	sual inspection - Check shock absort	M 24 (SW 36)	M = 420 Nm (390 - 460 Nm)	
	For alloy hanger brackets For stainless steel hanger brackets	M 24 (SW 36) M 24 (SW 36)	M = 320 Nm (300 - 350 Nm) M = 320 Nm (300 - 350 Nm)	
4 Vis	sual inspection - Check spring moun	ting kit for tightness. M 22 (SW 32) M 24 (SW 36)	M = 550 Nm (510 - 605 Nm)	
		, ,	M = 650 Nm (605 - 715 Nm)	
5 Vis	sual inspection - Check air bag faster	M 12 (SW 17)	M = 66 Nm	
	Central bolt	M 16 (SW 22) M 16 (SW 22)	M = 230 - 300 Nm M = 300 Nm	
6 Vis	sual inspection - Check spring pivot l Hanger brackets and channel cross		I	
	from 09/2007: Hanger brackets SL	M 24 (SW 36)	M = 650 Nm (605 - 715 Nm)	
	from 08/2001: up to 07/2001:	M 30 (SW 46) M 30 (SW 46)	M = 900 Nm (840 - 990 Nm) M = 750 Nm (700 - 825 Nm)	
	Channel crossmember SL:	M 30 (SW 46)	M = 900 Nm (840 - 990 Nm)	
7 Vis	sual inspection - Check spring bolt to		ction. M = 420 Nm (390 - 460 Nm)	
8 Vis	sual inspection - Check axle lift for tig		M 050 000 Nm	
	Diaphragm cylinder Diaphragm cylinder	M 20 (SW 30) M 16 (SW 24)	M = 350 - 380 Nm M = 180 - 210 Nm	
	Supporting arm Hexagon screw	M 16 (SW 22) M 12 (SW 17)	M = 230 Nm M = 75 Nm	
	sual inspection - Check bolted conne d the longitudinal member.	ection between the ai M 16	r suspension hanger bracket M = 260 Nm (240 - 285 Nm)	
10 Ch	eck strap. Check condition and faste	ening.		

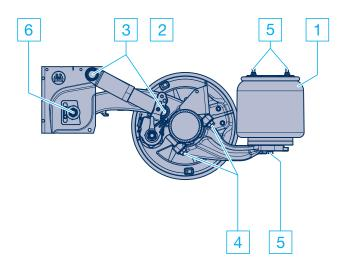
A visual check is sufficient for these checks. Tighten any bolted connections as required to the specified tightening torques. Tightening may be charged to the vehicle owner.

3 ECO Plus Service Instructions

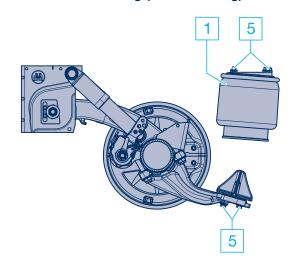
3.3 Visual inspection to be carried out within the framework of the statutory inspection (serie ECO Air)

- Description of inspection after 12, 36 and, if appropriate, 60 months -
- Description of inspection after 72 months -

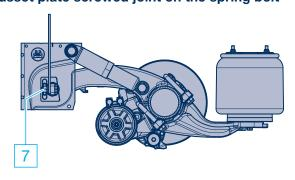
Standard version



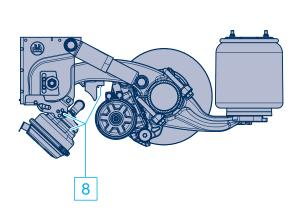
Module with divided air bag (combi air bag)



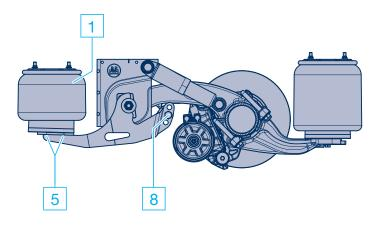
Gusset plate screwed joint on the spring bolt



Two-sided axle lift device



One-sided axle lift device



Visual inspect	ions to be perform	ed		after 12 months, 36 months, 60 months, 72 months
Visual insper	ection - Check all co	emponent parts for dam	age and wear.	
1 Check cond	dition of air bags.			
2 Check air su	uspension levelling va	lve for condition, seal inte	egrity and tightness.	
3 Visual inspe	ection - Check shoc	k absorber fastening for M 24 (SW 36)	r tightness. M = 420 Nm (390 - 460 Nm)	
4 Visual inspe	ection - Check axle	clamping kit for tightnes M 20 (SW 30)	ss. M = 450 Nm	
5 Visual inspe	ection - Check air ba	ag fastening for tightnes M 12 (SW 17)	M = 66 Nm	
Cent	tral bolt	M 16 (SW 22) M 16 (SW 22)	M = 230 - 300 Nm M = 300 Nm	
6 Visual inspe	ection - Check sprin	g pivot bolts for tightne M 24 (SW 36)	ss. M = 650 Nm (605 - 715 Nm)	
7 Visual inspe	ection - Check sprin	g bolt to gusset plate co	onnection. M = 420 Nm (390 - 460 Nm)	
Sup _l Diap Hexa	ection - Check axle porting arm hragm cylinder agon screw nder cap screw	M 20 (SW 30) M 16 (SW 24) M 12 (SW 17) M 10 (SW 8)	M = 350 Nm (325 - 385 Nm) M = 180 - 210 Nm M = 75 Nm M = 50 Nm	

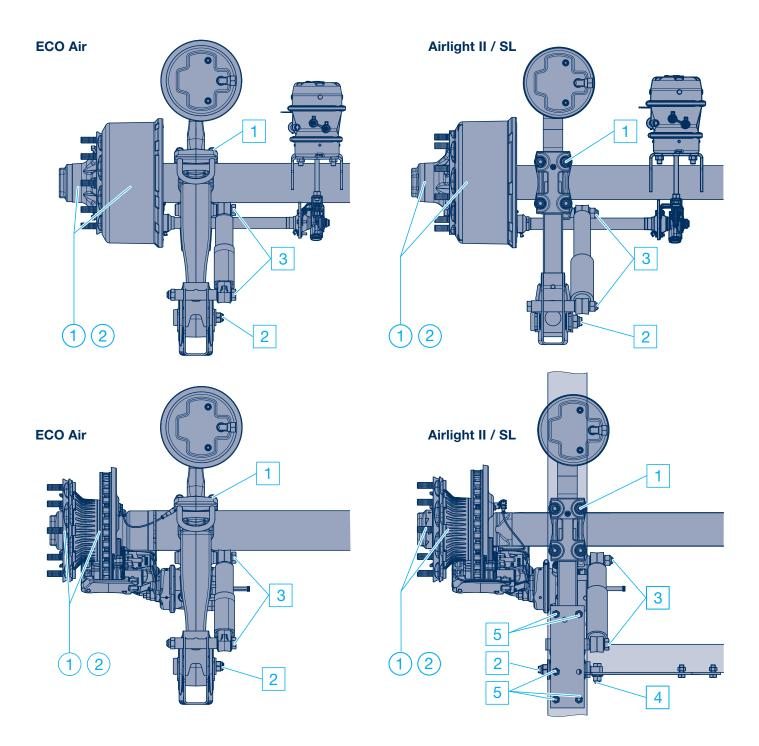
A visual check is sufficient for these checks. Tighten any bolted connections as required to the specified tightening torques. Tightening may be charged to the vehicle owner.

Page 14 BPW-GD-ECO Plus 39091903e

3 ECO Plus Service Instructions

3.4 Full-Service after 60 months at a BPW service centre

(For Extended Warranty)



The Extended Warranty applies to the ECO hub unit, axle beam, trailing arm connection and hanger brackets. It
is essential for the prescribed inspections to have been performed - with full documentation - starting from
when the vehicle was first taken into service (payment required).

In all cases, replacement of components as part of the warranty provision shall be agreed with BPW or the relevant BPW representative prior to the start of work.

Work to be performed

Lubrication work:

1 Mounting for the ECO Unit: completely re-grease, renew bearings if necessary

2 Seals for the ECO Unit: replace all seals

Maintenance:

1 Axle clampings:

Use a torque wrench to check the axle clamping is firmly seated.

Tightening torques:

 ECO Air
 M 20 (SW 30)
 M = **450 Nm**

 ECO Air COMPACT
 M 20 (SW 30)
 M = **420 Nm**

 Airlight II
 M 22 (SW 32)
 M = **550 Nm** (510 - 600 Nm)

 SL
 M 24 (SW 36)
 M = **650 Nm** (605 - 715 Nm)

2 Spring pivot bolts:

Use a torque wrench to check the spring pivot bolts are firmly seated and check them for wear. Tightening torques:

ECO Air, Airlight II, hanger brackets and channel crossmember

3 Shock absorber:

Shock absorbers should be replaced if necessary. Tightening torques:

ECO Air, Airlight II, SL M 24 (SW 36) M = **420 Nm** (390 - 460 Nm) For alloy hanger brackets M 24 (SW 36) M = **320 Nm** (300 - 350 Nm) For stainless steel hanger brackets M 24 (SW 36) M = **320 Nm** (300 - 350 Nm)

4 Gusset plate:

Check the spring bolt to gusset plate connection is firmly attached and check for wear.

Tightening torques: M 18 x 1.5 (SW 27) M = **420 Nm** (390 - 460 Nm)

5 Bolted-on air suspension hanger bracket:

Check that the mounting bolts of the air suspension hanger bracket on the longitudinal member are firmly tightened. Tightening torques: M = 260 Nm (240 - 285 Nm)

The necessary maintenance and lubrication requirements should be performed as part of the full Service in accordance with information provided by BPW. Parts subject to wear which the BPW Service Centre assesses as defective should be replaced subject to a charge.

Page 16 BPW-GD-ECO Plus 39091903e

4 Required equipment features- Europe

Advice	Conditions	Axle load	Air suspension series	Tyre S = Single tyres Z = Twin tyres	Spring centre	Trailing 70 mm
1		ECO Air (EA)	S	. 1000	Guide	
2	ø.	9 t		3	≥ 1200	1 x 56
3	ad use			Z	< 1200	1 × 00
4	On-Road use	10 t	AL II	S/Z	≥ 1100	1 x 62
5	0	10 t		Z	< 1100	1 x 65
6		11.8 t with SN 4220 12 t with SN 3020 / SN 3620		S/Z		
7			ECO Air (EA)	S	≥ 1200	Guide
8	nse	9 t		3	2 1200	1 x 62
9	Off-Road use		AL II			1 x 65
10	Off-F	10 t		S/Z		1 X 05
11		10 t - 12 t	SL			

Observations:

- 1. Deviations from the required equipment features may impact the extent and validity of the ECO Plus guarantee. Your BPW contact person is available for further information and a one-to-one consultation.
- 2. The data sheets of the BPW air suspension must be observed for the exact specification of the air spring modules according to the application areas and the possible combinatorial function of the components mentioned (incl. TE-3075.0).
- 3. Disc cover plate for disc brakes

On-road: Generall, no cover plate is necessary for on-road use.

Rugged conditions: Cover plates are recommended for use in rugged conditions. Rugged conditions are the

off-road use as well as difficult on-road conditions (e.g. high amounts of dirt, ice or snow).

4. From an axle load of 10 t, the use of Ø 360 mm air bags is mandatory.

arm 100 mm	Axle beam	Axle connection	Notes and options
link	O 146 x 10		Lines 1 - 3 and 7 - 9
	□ 120 x 10		Vehicles with split air bag (combi-airbag) must not be moved in the unvented condition when manoeuvring in traffic.
	□ 120 x 15	Clamped	Lines 1 - 11 For container and coil carrier trailers, the use of air bag stroke limitation is
		MATERIAL I	necessary. Tipper trailers require the use of a lowering device or stroke limitation.
	□ 120 x 17	Welded	
			Lines 7 - 11 Optional use of HD components for sophisticated applications
link O 146 x 10			- HD shock absorbers for rough road usage and for high off-road speeds
	□ 120 x 15	Clamped	- \varnothing 360 mm air bag (for fast height adjustment with sudden loading) with reinforced bag plate
	1 20 x 10	1120 X 13	
	□ 120 x 17 Welded		Lines 9 - 11 Toughest off-road use, e.g. mining operations or use on unconsolidated, heavy substrates, which are navigable only with all-wheel drive machines. Mandatory use
1 x 57 / 2 x 43	□ 150 x 16		of air bags with reinforced bag plate.

Page 18 BPW-GD-ECO Plus 39091903e

Notice

BPW-GD-ECO Plus 39091903e	Page 19



BPW is a globally leading manufacturer of intelligent running gear systems for trailers and semi-trailers. As an international mobility and system partner, we offer a wide range of solutions for the transport industry from a single source, from axle to suspension and brake to user-friendly telematics applications.

We thereby ensure outstanding transparency in loading and transport processes and facilitate efficient fleet management. Today, the well-established brand represents an international corporation with a wide product and service portfolio for the commercial vehicle industry. Offering running gear systems, telematics, lighting systems, composite solutions and trailer superstructures, BPW is the right system partner for automotive manufacturers.

BPW, the owner-operated company, consistently pursues one target: To always give you exactly the solution which will pay off. To this end, we focus our attention on uncompromising quality for high reliability and service life, weight and time-saving concepts for low operating and maintenance costs as well as personal customer service and a close-knit service network for quick and direct support. You can be sure that with your international mobility partner BPW, you always use the most efficient method.

Your partner on the path to economic viability